## **GE-0401N**





#### Performance

Flow Rate	per stroke: 0.44 Qt (0.42L)			
Max Vacuum	22 in Hg (0.7 bar) <sup>1</sup>			
Max Head	25 ft (7.6 m) <sup>1</sup>			
Max Pressure	11 psi (0.7 bar) <sup>1</sup>			
Max Service Temp	220°F (104°C)			

depending on choice of motor

with a check valve

#### **Specifications / Options**

Body & Ports <sup>1</sup>	Natural (Pigment-free) Delrin / White <sup>2</sup>			
Clamp Ring	Aluminum Motor Mounting Plate			
Valves <sup>1</sup>	Flapper <sup>2</sup> , Umbrella <sup>2</sup>			
Diaphragm <sup>1</sup>	Buna-N <sup>2</sup> , Silicone <sup>2</sup> , Santoprene <sup>2</sup>			
Clevis/Button Assembly <sup>1</sup>	Natural Delrin (White) <sup>2</sup> and Stain- less Steel <sup>2</sup>			
Motor Ambient Temp	Ambient Temp: 14°F ~ 104°F (-10°C ~ 40°C)			
Motor Enclosure	Enclosure provides limited protec- tion against ingress of dust and water spray.			
<sup>1</sup> in contact with fluid	<sup>2</sup> FDA-approved material			

#### **Available Ports**

in	1/2	3/4	1	1-1/8	1-1/4
cm	1.27	1.91	2.54	2.86	3.18
Hose (Smooth)			s	•	•
NPT Female (Tapped)	•	•			
NPT Male (Threaded)		•	•		
Barbed				•	

S Standard • Optional

930 Waterman Avenue East Providence, RI 02914 (401) 438-1110 • fax (401) 438-2713 toll-free (888) 438-1110 • www.thebosworthco.com


## For maple sap vacuum production on up to 400 taps


**Guzzler<sup>®</sup> 115 VAC Electric Diaphragm Pump** 

- Up to 28 in Hg vacuum with wet pump valves
  - Ory valves: 20 in Hg
- Use on up to 400 taps
- No releaser required
  - Creates vacuum and transfers fluid
  - Liquid will not damage pump
  - ♦ Can run dry without damage
- · Wetted components made of FDAapproved materials
- Quiet-running 115 VAC 72 rpm motor Features water-resistant motor enclosure
- · Connecting rod bearings require no lubrication
- Pump diaphragm easily accessible
- Wired with on/off switch and 6' power cord
- Accommodates 1/2 in—1-1/4 in hose

Quiet-running, efficient 115 VAC motor available in a range of speeds and torques.







	in	cm
Α	8-1/4	21.0
В	7-1/4	18.4
C	9-5/8	24.4
D	12-3/4	32.4
E	4-5/16	11.0
F	6	15.2
G	10-1/4	26.0
Н	9-5/8	24.4
Mounting Holes	1/4	0.64
Bolt Circle Diam.	6-1/8	15.6
Weight	16.1 lb	7.3 kg

 $\mathsf{Guzzler}^{\circledast}, \mathsf{Sea-lect}^{\circledast} \, \mathsf{and} \, \mathsf{SapCheck}^{\circledast} \, \mathsf{are} \, \mathsf{trademarks} \, \mathsf{of} \, \mathsf{The} \, \mathsf{Bosworth} \, \mathsf{Company}.$ 

MADE IN U.S.A





SP-GE-0401N-102423



Flapper	General purpose liquid transfer		For vertical pump mounts, inlet must be below outlet
Umbrella	Clear liquids	Best vacuum service	Mount pump in any position

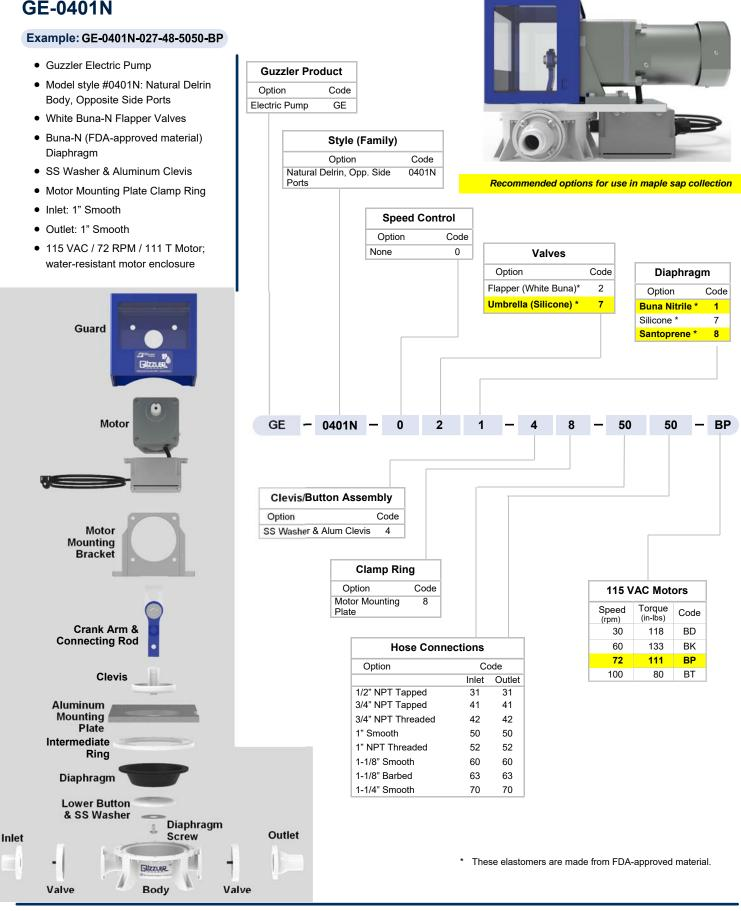
### Available 115 VAC Motors & Performance

Available 115 VAO motors & renormance							
Pump Flow Rate <sup>3</sup> (GPM)	Motor Speed <sup>3</sup> (Name- plate RPM)	Full Load Torque (in-lbs.)	Input HP	Full Load Amps	Max Pres- sure (psi)	Max Lift <sup>4</sup> (ft)	Max Head(ft)
3.3	30	118	1/19	1.4	10	20	23
6.6	60	133	1/8	1.6	11	20	25
7.9	72	111	1/8	1.6	10	20	23
11.0	100	80	1/8	1.6	7	16	16
~							

<sup>3</sup> at 0 lift, 0 head <sup>4</sup> Check valve recommended for lifts above 12 ft.

# Guzzler<sup>®</sup> 115 VAC Electric Pump GE-0401N

**Product Model Number Nomenclature Guide** 





930 Waterman Avenue, East Providence, RI 02914 (401) 438-1110 • fax (401) 438-2713 toll-free (888) 438-1110 • www.thebosworthco.com